Boston Main Streets

A Demographic Analysis and Comparison Study of Main Streets Trade Areas- August 2022



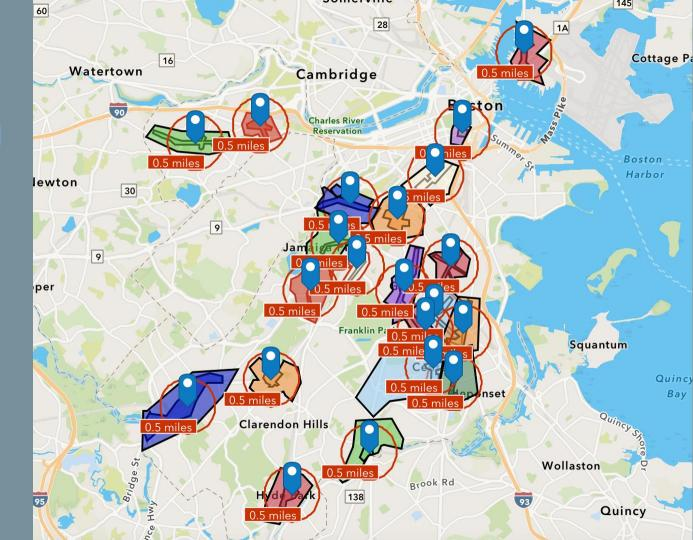
JOSEPH E. CORCORAN CENTER FOR REAL ESTATE AND URBAN ACTION

BOSTON COLLEGE CARROLL SCHOOL OF MANAGEMENT

This research was completed in the Summer of 2022 By Joe Kennedy, Research Assistant With the Support of Neil McCullagh Edited and Formatted by Juliana Owen

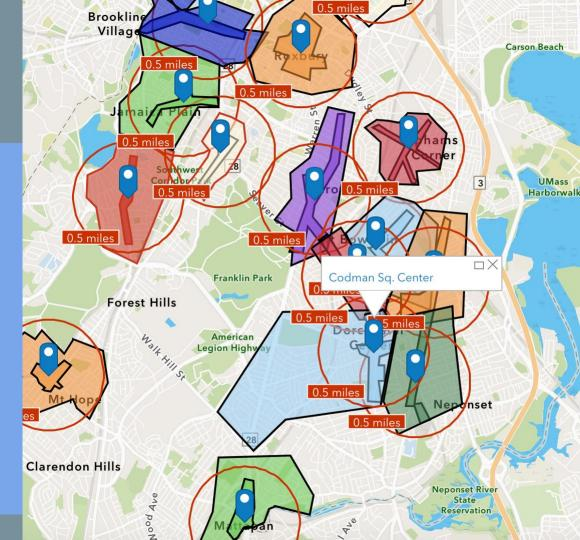


Map of Main Streets

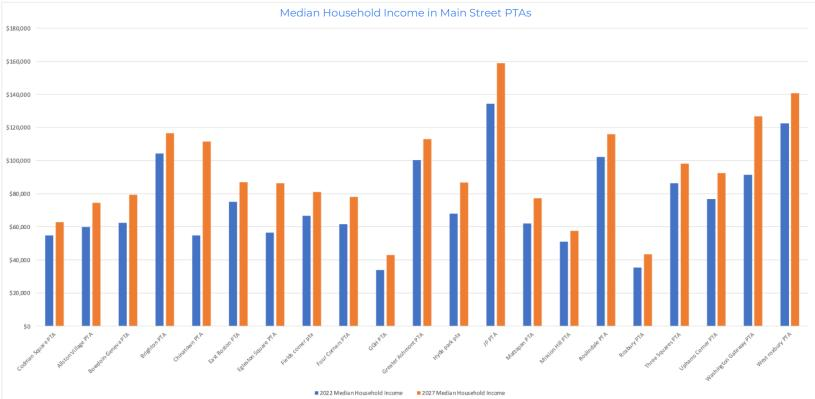


Codman Not Served

- Lack of coverage in a residential mixeduse neighborhood
- Well out of practical walking distance to the closest Main Streets District
- Jamaica Plain, Roxbury, and North Dorchester are all served by various Main Street programs
- Many high performing small business districts are served with Main Streets funding
- Codman is marked by definitive need for small business development but receives no support



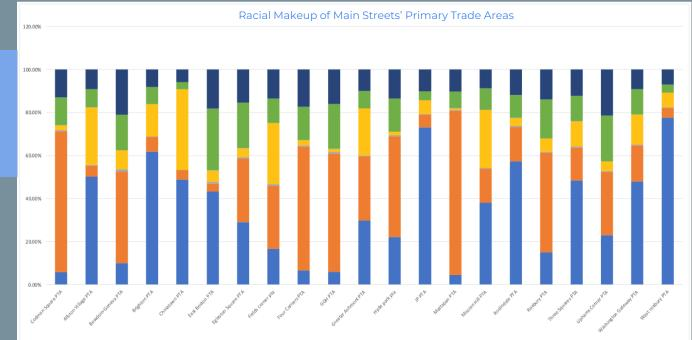
Financial Health



Who do Main Streets' Serve?

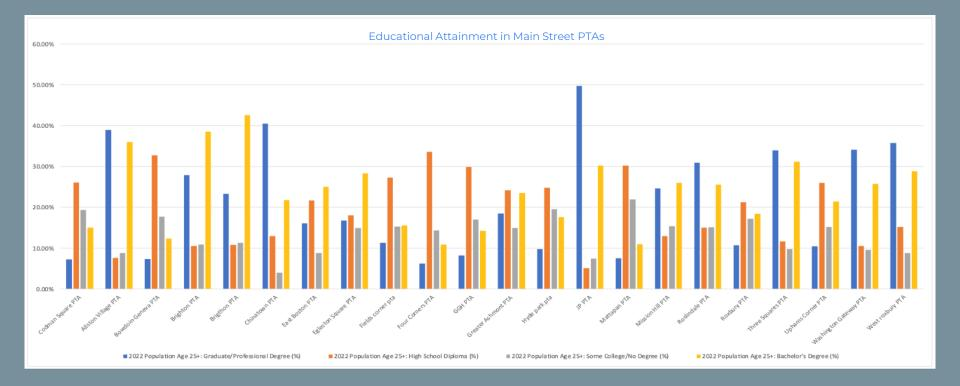
22.4%

Percentage of Main Streets Primary Trade Area Residents who are Hispanic

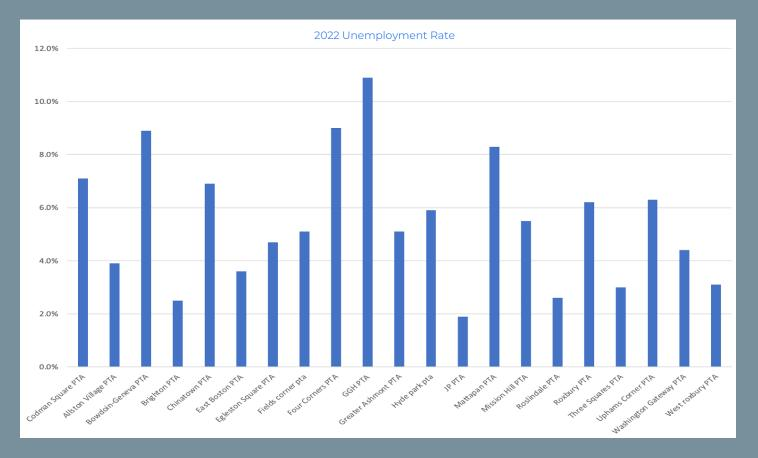


2022 White Population (%) = 2022 Blady/African American Population (%) = 2022 American Indian/Alaska Native Population (%) = 2022 Asian Population (%) = 2022 Pacific Islander Population (%) = 2022 Other Race Population (%) = 2022 Pacific Islander Po

Who do Main Streets' Serve?

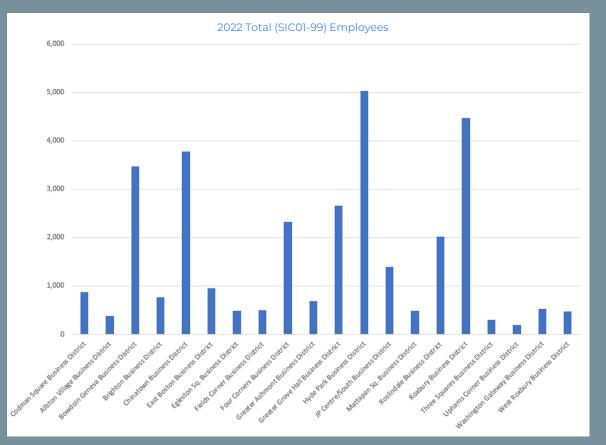


Status of Small Businesses



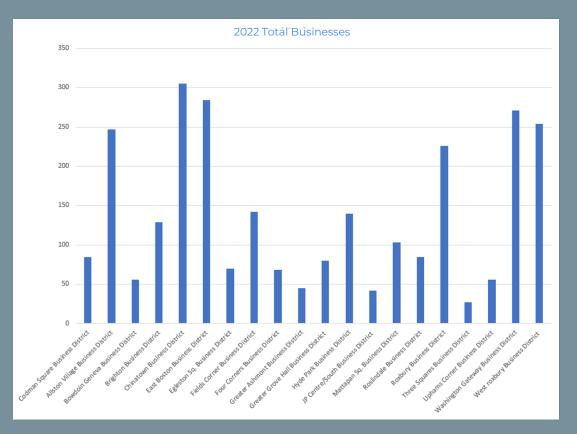
Status of Small Businesses

(Mission Hill Excluded)



Status of Small Businesses

(Mission Hill Excluded)



Reimagine Boston Main Streets

The goal of this program is to embed equity into **our Main Streets Initiative.**





Reimagine Main Streets Initiative: Reimagine Boston Main Streets is a community engagement process... Our goal is to embed equity into our Main Streets program...

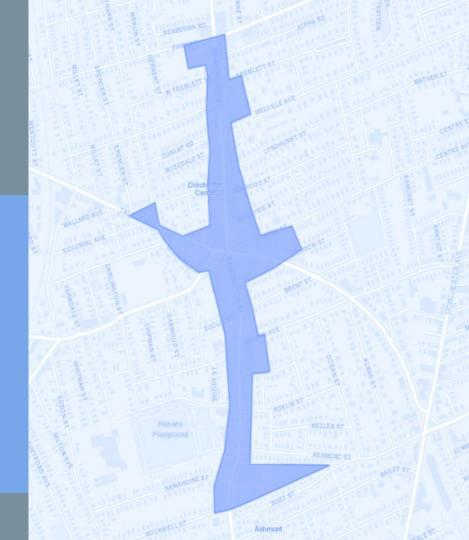
We want to help close the racial wealth gap. We plan to support new and existing businesses to enhance the local economic development in our neighborhoods and create more jobs.

* https://www.boston.gov/departments/small-business-development/reimagine-boston-main-streets

Codman Square Primary Trade Area Rankings (out of 21)

- 17th in Bachelor's Degree Percentage
- 15th in Business District Businesses and
- 14th in Business District Employees
- 2nd in % of residents POC

• 4th highest Unemployment Rate





JOSEPH E. CORCORAN CENTER

FOR REAL ESTATE AND URBAN ACTION

BOSTON COLLEGE CARROLL SCHOOL OF MANAGEMENT